



BCRMTA - Vancouver / Burnaby

Conservatory Canada's roots go back to 1891!

London Conservatory became affiliated with University of Western Ontario in 1910.

Became the Western Ontario Conservatory of Music in 1934.

Merged with Western Board of Music (existed in Western Canada) in 1997 and became...



Covid Response

- 75% of students took online exam in June, the rest were able to defer up to one year to June 2021.
- All exams were held using Zoom, from student's homes to promote social distancing.
- Teachers and families were provided with technical suggestions to improve connectivity.
- Examiners reported being able to hear candidates very well, even in rural areas.
- Students are now allowed to take online exams from outside of their homes.
- Online, Flex exams will continue for the foreseeable future. In-person exams will only continue once the threat is much lower.



How Does CC Offer More For Your Music?

- More time with the Examiner at a fair price
- Mini lessons with the Examiner: 15 minutes at the end of the exam
- Background questions
- Improvisation and Keyboard Harmony skills
- Own Choice pieces and expanded repertoire
- Partial exams from Grade / Level 7
- Marking system using decimal gradations to 0.1
- We have been examining online since 2007





Flexible New exam options



Flex Theory

- All Theory is now scheduled on a flex basis
- Can be scheduled with only two weeks notice
- Teachers can assist students in finding a suitable presiding officer and venue
- The exam is sent electronically and printed by the officer and returned to the office by email
- Marking and results are released very quickly
- Teachers can organize larger theory writing sessions anytime within their studio



Publications

- **CC Theory** for Students, or **Total Theory** (Wanless) Levels 1-4
- New Millennium Series **Piano**, Grades 1 10, Classical
- New Millennium Series **Voice**, Grades 1 8, Classical
- **Canadian Contemporary** Repertoire Series, Level 1 5, CI
- **Contemporary** Piano Repertoire, Level 1 5, CI
- Andrew Harbridge, Technique and **Skills** Level 1 6, Classical and CI





Schedule when the student is ready, only 2 weeks in advance

• Using Zoom with advanced audio settings from any safe, convenient location

OR

- Using Internet Midi software to connect two digital pianos remotely to "share sounds"
 - Digital pianos only, laptop, skype or zoom, IM software
 - Timewarptech.com \$39.90 USD
 - Examiner hears exactly what student plays in real time
 - Also great for teaching both teacher and student require software



Two Examining Streams

Classical: Blend of traditional classical and contemporary repertoire with familiar skills

Contemporary Idioms[™]: Contemporary repertoire with improvisation. Sight and ear are based on classical skills. *CI students can choose contemporary repertoire with classical skills from same level.*



Grade 1 Mark Distribution

Requirements		Total Marks			
	Group 1 Piece	12			
Repertoire	Group 1 or Group 2 Piece	12			
4 pieces of varying styles	Group 2 Piece	12			
	Own Choice Piece	12			
Memory	Two marks for each piece memorized				
Technique	Scales/Triads				
Sight Reading	ading Rhythm (3) Piano Passage (7)				
Aural TestsClap Back (4) Triads (3) Chord Tones (3)					
Background Information					
Total Possible Marks					
*One bonus mark will be awarded for including a repertoire piece by a Canadian composer					



Grade 5 Mark Distribution

Requirements		Total Marks		
	Group 1 Piece	10		
	Group 1 Piece	10		
Repertoire 5 pieces of varying styles	Group 2 Piece	10		
	Group 2 Piece	10		
	Own Choice Piece	10		
Memory	One mark for each of the four Group pieces memorized	4		
Technique	Scales/Triads/Chords/Arpeggios	14		
Sight Reading	Sight ReadingRhythm (3) Piano Passage (7)			
Aural Tests	Play/Sing Back (4) Chords (3) Intervals (3)	10		
Keyboard SkillsProgression (2) Harmonization (4)				
Background Information				
Total Possible Marks				
*One bonus mark will be awarded for	including a repertoire piece by a Canadian composer			



Grade 8 Mark Distribution

Requirements		Total Marks			
	Group 1 Piece	10			
	Group 2 Piece	10			
Repertoire 5 pieces of varying styles	Group 3 Piece	10			
o pieces of varying styles	Group 4 Piece	10			
	Own Choice Piece	10			
Memory	One mark for each of the four Group pieces memorized	4			
Technique	Scales/Chords/Arpeggios				
Sight Reading	Sight ReadingRhythm (3) Piano Passage (7)				
Aural Tests	Play/Sing Back (4) Chords (3) Intervals (3)	10			
Keyboard SkillsProgression (2) Harmonization (4)					
Background Information					
Total Possible Marks		100			
*One bonus mark will be awarded for	including a repertoire piece by a Canadian composer				



Repertoire Groups

- Repertoire lists are now divided into "**Groups**" instead of the former "Lists" and "Studies".
- Up to Grade 5:
 - **Group 1** includes Baroque and Classical style music;
 - **Group 2** includes Romantic and Modern style pieces.
- Starting in Grade 6, **Groups are added** gradually requiring more specificity for music from various style periods.
- Teachers can still incorporate music from all style periods on the exam, as with the former system.



Repertoire

- **Own Choice** pieces do not require approval.
- Free approval for any piece not on the lists (scan and send to the office).
- New Millennium Series publications remain unchanged:
 - Consult new syllabus lists for new Grouping of pieces
 - New Table of Contents with new relevant Groups to be published online
 - Need to ignore old syllabus requirements in back of books
- One Group piece may be of any grade level higher.
- Consult **Contemporary Rep list** for more modern choices (online).



We renew our commitment to promoting music by Canadian composers by awarding one BONUS mark for performing a piece by a Canadian composer.

The exam is still marked out of 100.

Group or Own Choice piece. Canadian compositions are noted with an asterisk in the syllabus lists.



Technique

- Adds one sharp and one flat at each successive level
- Smooth transitions between levels
- Exploring some blues, whole tone, contrary motion scale patterns early on, simplifying and streamlining at higher levels
- 7th chords now labelled according to their letter name (not dominant or diminished function)
- Fewer keys to rehearse, broader review beginning at Grade 8
- Teachers can still teach broader requirements as they see fit students are much more reluctant to rehearse these skills



Grade 4 Technique

Scales						
	Keys	Hands	Range]=	Performance	
Major	A, E b	Together	2 octaves	92	Legato in eighth notes	
Harmonic & Melodic minor	F♯, C	Together	2 octaves	92	Legato in eighth notes	
Chromatic	A, E b	Together	2 octaves	80	Legato in eighth notes	
Pentatonic	C, F#	Separate	2 octaves	80	Legato in eighth notes	

Triads					
	Keys	Hands	Range]=	Performance
Solid	A, E♭ major F♯, C minor	Together	1 octave	132	Quarter notes, separated by a quarter rest
Broken	A, E♭ major F♯, C minor	Together	1 octave	69	Triplet 8th notes

	c C	on: A	ser N	SV3	to D	e ry ∧™
More						

Arpeggios					
	Keys	Hands	Range]=	Performance
Major & Minor	A, E♭ major F♯, C minor	Separately	2 octaves	76	Eighth notes

Sight Reading

Clap rhythm and Play a piano passage





Ear Training

Clap or Play back
 Chord identification
 Interval identification



Keyboard Harmony

- Begins at Grade 4, using **"Keyboard Harmony, Harmonizing Made Fun!"**, by Debra Wanless.
 - **Introductory Level 1** is used with CC Grades 4 and 5 (chords in LH, single melody notes in RH like lead sheet reading).
 - **Intermediate Level 2** is used with CC Grade 6 (developing "keyboard" style with chords under melody note in RH, single notes LH).
 - Advancing Level 3 is used with CC Grades 7 and 8 ("keyboard" style, chords under melody note in RH, single notes LH).
 - **Enhanced Level 4** is used with Grades 9 and 10.



KEYBOARD HARMONY

KEYBOARD HARMONY

KEYBOARD HARMONY








Grade 4 Chord Progression

- From memory
- Keys C and G using I and V7 chords of those keys
- Chords are labelled by letter name






Grade 4 Harmonizing

- "Lead sheet" style: 3 note chords in LH, single melody notes RH
- LH chords move smoothly between voices (I chord in root position)
- Chord symbols will be given (no more "X"s at chord changes)





Grade 6 Chord Progression





Grade 6 Harmonizing


- **"Keyboard Style":** 3 notes RH (melody note on top); single notes LH
- Chord symbols only will be given
- **Pedal** should be used
- Keys of C, G, and F major; A minor
- I, IV and V chords mixed into same example





Grade 8 Harmonizing

- Keyboard style: 3 notes RH, melody on top; single notes LH
- Keys: B
 i and E
 i major; D, B, G and C minor
- I, IV and V chords, using chord symbols only





Background Information

- Signs, articulation, dynamic and tempo markings, musical terms
- Title, composer and key (without looking at score)
- Explain the meeting of the title
- Give relevant details about composer (starting at Grade 4)



Classical Vocal Syllabus Changes

- Expanded repertoire with free approvals
- Addition of Musical Theater List
- Slightly updated skills
- Redistributed workload



Contemporary Idioms Voice Changes

- Greatly expanded repertoire lists with free approvals
- Condensed workload while preserving progressive skills
- Technical exercises have been edited
- Sight and Ear training skills follow classical models more closely
- Improvisation becoming a choice (or own choice piece), with backing tracks for practice



Contemporary Idioms Piano Syllabus

- Four pieces, regardless of style (one can be from Classical lists)
- New technical requirements are more approachable (less jazz more pop)
- Sight Reading and Aurals follow Classical models
- Improv exercises and tests based on American Popular Piano Etudes
- Improvisation includes lead sheet reading OR "options" at higher levels
- APP backing tracks are available on our website (for improv tests)
- No marks for using backing tracks with pieces, but still encouraged
- Background Info includes Applied Skills to reinforce technique



Contemporary Idioms Breakdown of Marks

Requirements		Total Marks
	Piece #1	12
Repertoire:	Piece #2	12
4 pieces of varying styles	Piece #3	12
	Piece #4	12
Memory:	2 marks max will be awarded for 2 pieces memorized	2
Technique:	Scales, Triads/Chords	14
Sight Reading:	Rhythm Pattern /3, Piano Passage /7	10
Aural Tests:	Clap Back /4, Major/Minor Triads /3, Chord Tones /3	10
Improvisation:	Etude /5, Lead Sheet /5	10
Background Inform	ation and Applied Skills:	6
Total Possible Marks		100



Repertoire

- Four pieces; varying "style"; at least 2 different composers
- One piece may be Classical in style (regardless of list)
- Updated Contemporary List available from our website
- All American Popular Piano Repertoire selections have been re-leveled
- Edit to condense the length of longer pop stylings
- Students can edit notation and rhythm to make level appropriate and create more realistic arrangements
- Memorize any two pieces, one mark each
- Backing tracks may still be used, but no marks awarded



Level 1 Technique

Scales/Modes	Keys	Hands	Range]=	Performance		
Scales/Modes							
Ionian/Major	C, G	Separate	2 octaves	69	Swing or Straight in 8ths		
Aeolian/ Natural Minor	a, e	Separate	2 octaves	69	Swing or Straight in 8ths		
Contrary Motion	С	Together	2 octaves	69	Swing or Straight in 8ths		
Major Pentatonic	С	Separate	2 octaves	69	Swing or Straight in 8ths		
Minor Pentatonic	а	Separate	2 octaves	69	Swing or Straight in 8ths		
Blues	c, a	Separate	2 octaves	69	Swing or Straight in 8ths		
		-	Triads				
Solid	C, G, a, e	Separate	1 octave	100	Quarter notes, separated by a quarter rest		
Broken	C, G, a, e	Separate	1 octave	60	Triplet 8th notes		



Underlying Connections

Major scale to Major Pentatonic to

Minor Pentatonic to Blues Scale



Level 4 Technique

Scales/Modes	Keys	Hands	Range]=	Performance		
Scales/Modes							
Ionian/Major	A, E ♭	Together	2 octaves	92	Swing or Straight in 8ths		
Dorian	b, f	Together	2 octaves	92	Swing or Straight in 8ths		
Mixolydian	E, B ♭	Together	2 octaves	92	Swing or Straight in 8ths		
Aeolian/Natural Minor	f♯, c	Together	2 octaves	92	Swing or Straight in 8ths		
Harmonic Minor	f♯, C	Together	2 octaves	92	Swing or Straight in 8ths		
Blues	e♭	Together	2 octaves	92	Swing or Straight in 8ths		
		•	Triads				
Solid	A, E ♭ ,f♯, c	Together	1 octave	138	Quarter notes, separated by a quarter rest		
Broken	A, E ♭ ,f♯, c	Together	1 octave	76	Triplet 8th notes		
	Arpeggios						
Major/Minor	A, E ♭ ,f♯, c	Separate	2 octaves	80	Legato, in even 8th notes		



Background Information and Applied Skills Level 4

- Title; Composer / Arranger; Key
- Signs and Markings
- Chord creation: Play any major or minor triad starting on any key Convert any triad into a dominant 7th or minor 7th chord
- Change a: F# minor pentatonic scale to an F# blues scale. C minor pentatonic scale to a C blues scale.
- Comment on the style of the piece



Sight Reading

- Clapping using contemporary rhythms
- Piano passage similar to classical stream

Ear Training

- Clap back or play back using contemporary rhythms
- Chord recognition (scales recognition in early levels)
- Identifying chord tones (early levels only)
- Interval identification (intermediate and senior levels)





Improvisation Requirement American Popular Piano Etudes

- Students choose any three Etudes to rehearse with the backing tracks (available for download from our website).
- The Examiner chooses one of the three Etudes to perform on the exam from the student's list.
- The student is given music from one of the modules to use as a guide.
- The student improvises freely, with the backing track, hands together.




Lead Sheet Reading Level 4







Lead Sheet Reading Level 5 and up

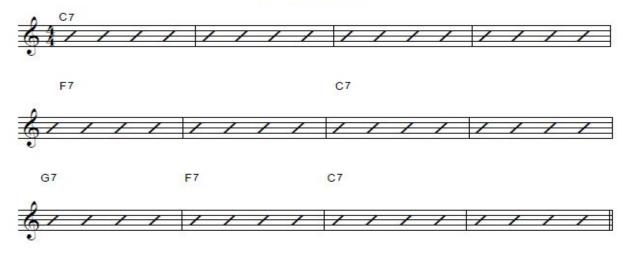




OR...

Lead Sheet Reading Level 5 and up

12 Bar Blues





OR...

Lead Sheet Reading Level 5 and up Own Composition

- Candidate will create an original composition in a key and time signature of their choice
- Maximum time allowed is 1 or 2 minutes (level depending)
- Candidate must provide a chord chart, lead sheet or score completely written out in standard notation for the Examiner.



Conservatory Canada Teacher's Facebook page





CONSERVATORY CANADA RADIO

Host Derek Oger speaks with leading Pedagogues, Researchers, Composers, Performers and Teachers. Conservatory Canada Radio is for the curious studio teacher looking to discover the CC difference and get more for their music.

LISTEN TODAY



Contact Information

Derek Oger, Executive Director: <u>derek@conservatorycanada.ca</u> 1 (807) 355-3423

Kelly Matthews, Registrar:kelly@conservatorycanada.ca1 (800) 461-5367

www.conservatorycanada.ca



